LASER MARKING SYSTEMS



Integrated heads



Laser RANGE

i103 L-G • 10W

20W

■ 50W





LASER TECHNOLOGY: FAST AND HIGH QUALITY MARKING ON ALMOST ALL MATERIALS!

Part traceability is essential for compliance with quality standards. Laser marking allows manufacturers to automate marking operations and ensure a high level of control.

The laser technique consists in generating a beam from a laser source, amplifying it and directing it to the part via mirrors. The energy delivered by the laser changes the surface of the material under the focal point. It may heat up the surface and subsequently vaporize the material. This is how material is removed from the surface to create a marking or an engraving.

The fiber laser technology -Ytterbium pulsed-is a cutting edge solution for marking: high performance, robust, easy to set up, without maintenance cost. This technology is used for Direct Part Marking (DPM) or label marking on almost all materials regardless of hardness or surface textures. Laser is recommended for high-volume production, where speed and accuracy are essential.







INTEGRATED SYSTEMS: NO PC REQUIRED

Our integrated laser systems are designed for intensive use in stand-alone mode -without PC-. They can be integrated on production lines or used as stand-alone marking station. These systems can fit with low rate production, and even high rate production with additional tooling and customization. Change size of the body, manufacture dedicated tooling system and additional moving axis (Z and rotary axis) can be done on asking.

HIGHLIGHTS

Robustness and reliabilty

- Extended component life expectancy > 100 000 h
- Reduced maintenance
- Warranty up to 5 years

Performances

- Marking on all types of materials
- Surface or hollow marking
- Standard 1D (bar codes) and 2D (DataMatrix) code capability
- Marking high definition logos and images
- High quality marking
- Deep marking

Security

• Class 4 laser (EN 60825-1 standard)

User-friendly

• Easy to integrate with compact size

Fiber laser

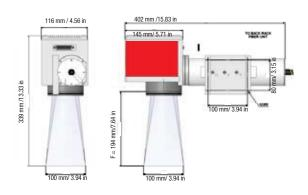
- Doped Ytterbium fiber laser source of 10, 20, 50 W
- Fast and high quality marking



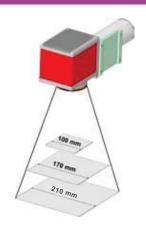
■ ADVANTAGES OF i103 L-G.....

- HIGH SPEED & HIGH CONTRAST MARKING
- Easy integration
- Sources of 10 W, 20 W or 50 W
- Marking field of 100 x 100 mm / 3.9 x 3.9 inches option 170 x 170 mm / 6.7 x 6.7 inches option 210 x 210 mm / 8.3 x 8.3 inches
- No PC required

i103 L-G integration drawings Marking head



Marking window



Pyramid of marking fields

TECHNICAL FEATURES

Control

i103 L-G


Marking field 100 x 100 mm / 3.9 x 3.9 inches (up to 210 x 210 mm / 8.3 x 8.3 inches in option)

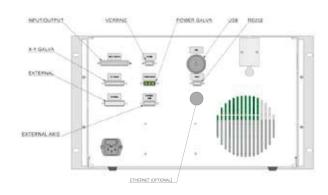
Weight Fiber Unit: 19 kg / 42 lbs - Head: 5kg / 11 lbs


Power 750 Watt


Security Class 4 laser (EN60825-1 standard) to secure

SIC laser ADVANCED









Characteristics

- Operation mode: Pulsed (20 to 500 KHz)
- Wavelength: 1 064 nm
- Average power: 10 W, 20 W or 50 W
- Peak power: 10 kW
- Laser tuning: Edge viewing of marking
- · Cooling: By air only
- Warranty: 24 months (except for optics). Warranty extension up to 5 years available.

ADVANTAGES OF FIBER UNIT

Reliability and performances

- Doped Ytterbium fiber laser source, diode pumped
- 3 axis control

Security

Integrated safety loop, for class 1 integration



Communication

- RS 232 / Ethernet interface: INIT function, file selection, variable assignment, Start/Stop function
- Input / Output cycle management
- Test COMMUNICATION software

FILE CREATION MODE / SOFT TECHNICAL FEATURES

CONTROL WITH SIC LASER ADVANCED SOFTWARE

Functions Creation and editing of marking files (drawing, text, bar code, Datamatrix, ...)

Laser tuning Several pen settings (speed, power, frequency, ...)

TrueType, 1D bar code and 2D code (Datamatrix) **Fonts**

Import fonction Pictures (.bmp, .jpg), and vector files (.plt, .dxf, .ai)

Data Base Link with external files (.txt, .xls)

Cylindrical parts Rotary axis (optional)

In/Out Integrated



File creation on PC

Entity or marking field creation: characters, logos, shapes, 1D or 2D coding Font selection Hatch configuration Pen settings







Marking in stand-alone mode (no PC required)

Options, accessories and applications

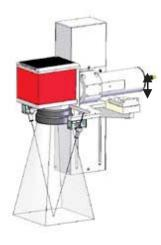
MACHINES



Integrated vision system (mark verification)



Fume extraction system



Motorized Z axis option



Bar-code and DataMatrix reader




Training / Certified training center

APPLICATIONS



Four marks simultaneously on connecting rod by 4 galvano-heads



Drawer for part loading and reading camera



Laser tunnel protection

MARKING SAMPLES







Mark today Identify tomorrow



SIC MARKING, THE MARKING SOLUTIONS LEADER

SIC Marking is an international company dedicated to the development of permanent marking solutions & automated identification for complete traceability of industrial components.

SIC Marking has developed a full range of exclusive marking machines dot-peen, scribing & laser technologies - and services.

SIC MARKING, A WORLDWIDE NETWORK 40 DISTRIBUTORS AND 5 SUBSIDIARIES

SIC Marking

13, route de Limonest ZAC de la Braille 69380 LISSIEU - FRANCE

Tel: +33 (0) 4 72 54 80 00 Fax: +33 (0) 4 78 47 39 40 info@sic-marking.com www.sic-marking.com

SIC Marking® ACTIVITIES





MARKING





(2013/07) SIC Marking® reserves the right to modify equipment specifications at any time - This document is not contractual

INDUSTRIAL VISION



INDUSTRIAL



















